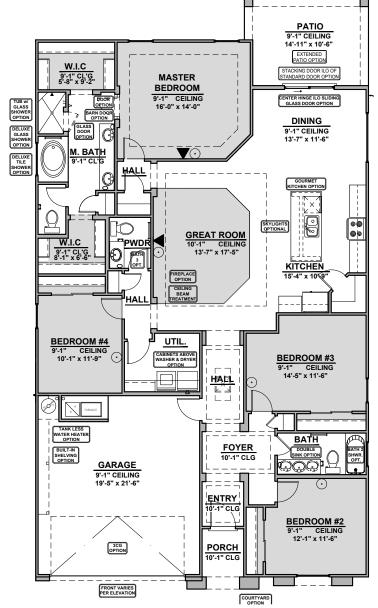





Canyon 2,045 Square Feet

Community: Garden Park 2

LOW \	LOW VOLTAGE LEGEND		
LOGO	DESCRIPTION		
\odot	CABLE TV		
	CAT 5 DATA		







Garage Orientation: Left Right

Home is complete and accepted as built.

Home construction is in process, buyer accepts all option locations.



Canyon Options 2,045 Square Feet

Community: Garden Park 2

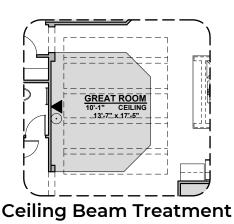
LOW	LOW VOLTAGE LEGEND		
LOGO	DESCRIPTION		
\odot	CABLE TV		
Y	CAT 5 DATA		

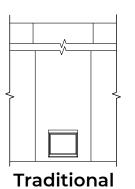


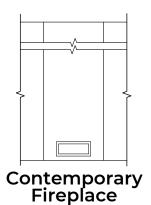


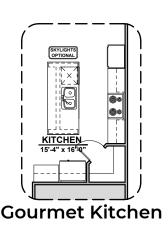
Sliding Glass Door

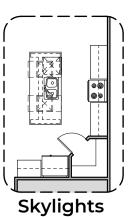
PATIO 9'-1" CEILING 14'-11" x 10'-6" Stacking Door ILO Standard Door





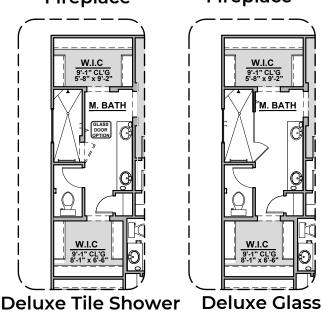




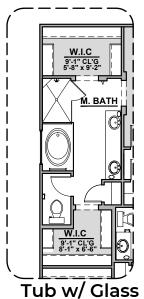


W.I.C 9'-1" CL'G 5'-8" x 9'-2' M. BATH

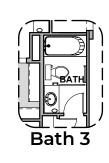
Fireplace

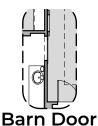


Shower











Shower



Canyon Options

2,045 Square Feet Community: Garden Park 2

